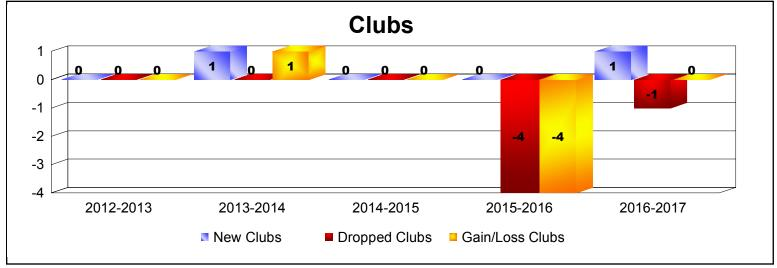
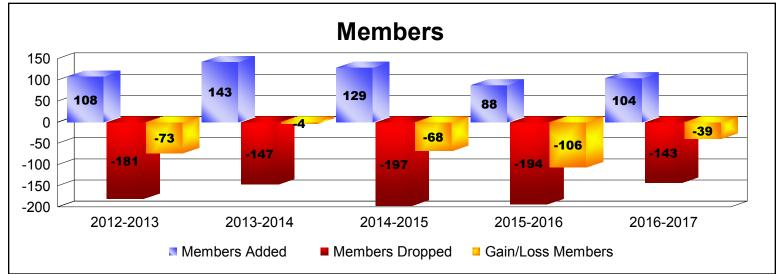
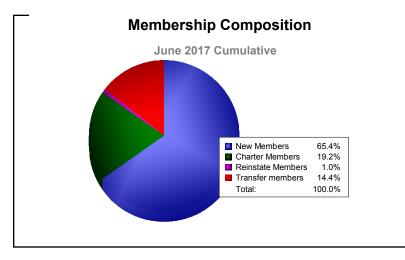
District 31 O

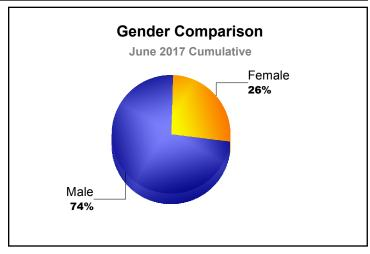
As of June 2017 Cumulative

Year	New Clubs	Dropped Clubs	Gain/ Loss Clubs	New Members	Charter Members	Reinstate Members	Transfer Members	Total Member Added	Total Members Dropped	Gain/ Loss Members
2012-2013	0	0	0	87	0	8	13	108	-181	-73
2013-2014	1	0	1	109	21	3	10	143	-147	-4
2014-2015	0	0	0	118	1	4	6	129	-197	-68
2015-2016	0	-4	-4	78	1	4	5	88	-194	-106
2016-2017	1	-1	0	68	20	1	15	104	-143	-39
Average	0	-1	-1	92	9	4	10	114	-172	-58









MBR0065 Page 1 of 1 7/21/2017 12:51:42PM